

COMMUNITIES IN SCHOOLS NATIONAL REPORT

COMMUNITY MATTERS

Focus on Rural Schools

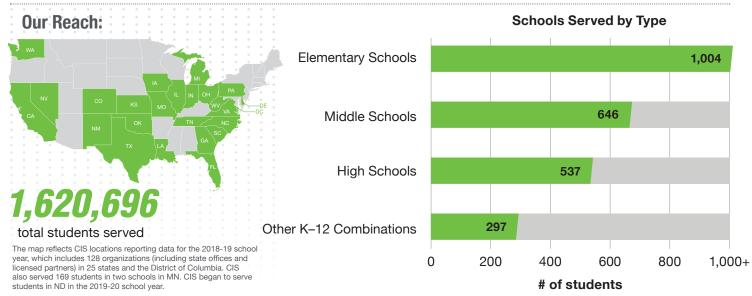
STATE PROFILES





NATIONAL NETWORK

SY 2018-2019



Students were served at twenty-four "other" sites and at twenty community-based sites.

Our Students:

1,473,081

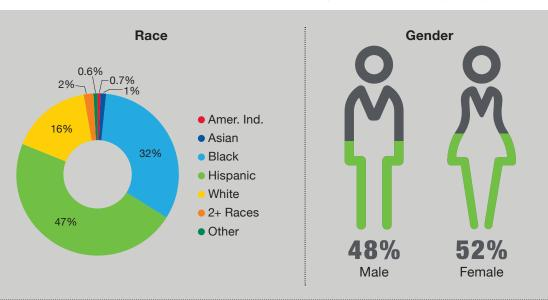
students receiving whole-school supports

147,615

case-managed students

91%

of case-managed students qualified for free or reduced-price lunch (FRPL)



Our Results:

case-managed student outcomes



86% improved behavior



86% improved academics



76% improved attendance



96% were promoted (K–11)



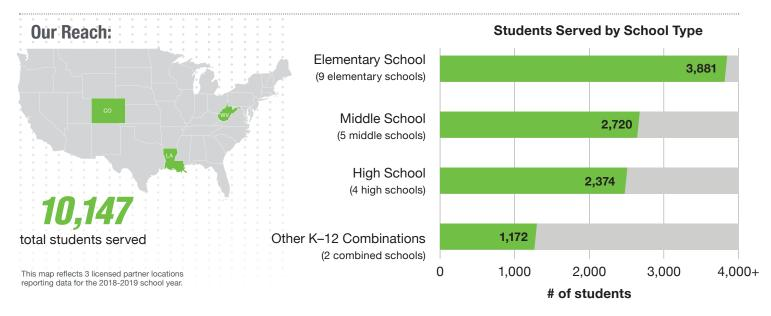
95% graduated or received GED (grade 12)





LICENSED PARTNERS

SY 2018-2019



Our Students:

9,301

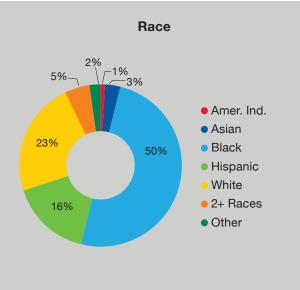
students receiving whole-school supports

846

case-managed students

95%

of case-managed students qualified for free or reduced-price lunch (FRPL)





Our Results:

case-managed student outcomes



69% improved behavior



82% improved academics



68% improved attendance



93% were promoted (K–11)



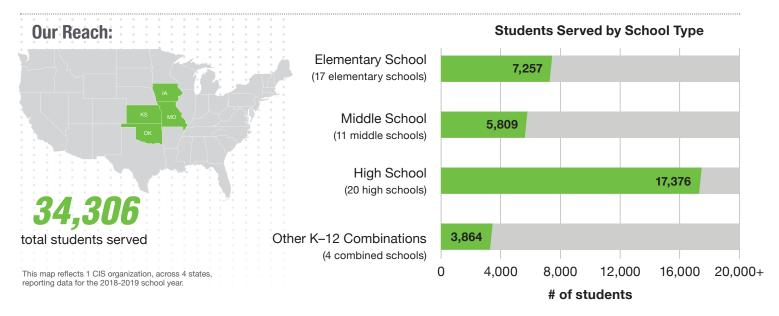
86% graduated or received GED (grade 12)





CIS OF MID-AMERICA

SY 2018-2019





30,772

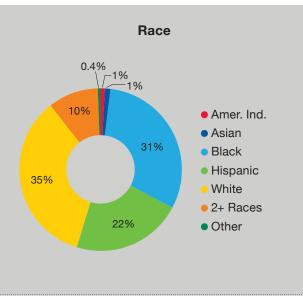
students receiving whole-school supports

3,534

case-managed students

91%

of case-managed students qualified for free or reduced-price lunch (FRPL)





Our Results:

case-managed student outcomes



87% improved behavior



82% improved academics



74% improved attendance



93% were promoted (K–11)



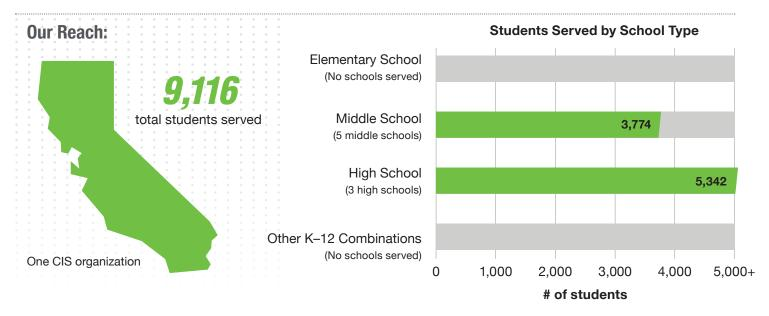
93% graduated or received GED (grade 12)





CALIFORNIA

SY 2018-2019



Our Students:

8,368

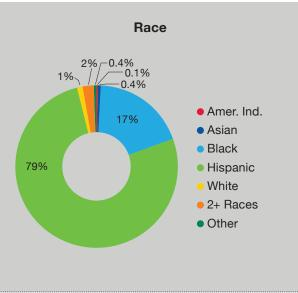
students receiving whole-school supports

748

case-managed students

81%

of case-managed students qualified for free or reduced-price lunch (FRPL)





Our Results:

case-managed student outcomes



89% improved behavior



51% improved academics



27% improved attendance



98% were promoted (K–11)



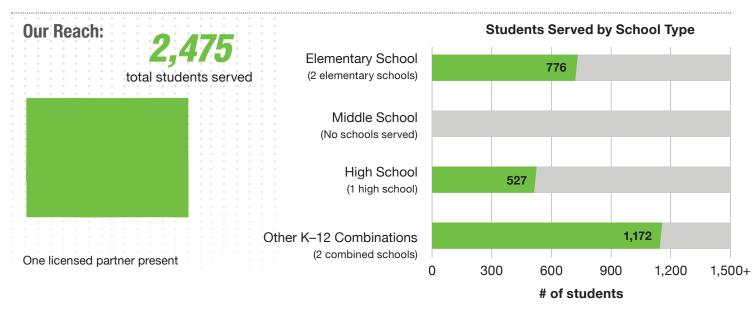
97% graduated or received GED (grade 12)





COLORADO

SY 2018-2019





2,185

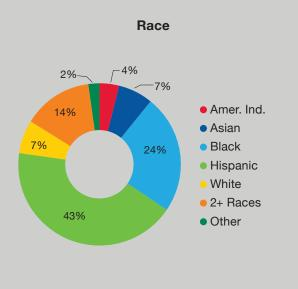
students receiving whole-school supports

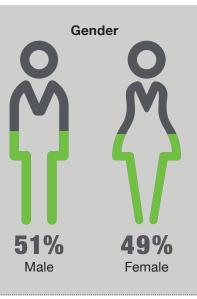
290

case-managed students

84%

of case-managed students qualified for free or reduced-price lunch (FRPL)





Our Results:

case-managed student outcomes



84% improved behavior



94% improved academics



80% improved attendance



92% were promoted (K–11)



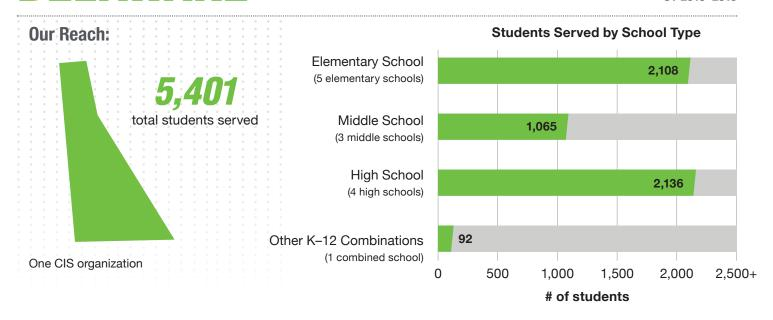
82% graduated or received GED (grade 12)





DELAWARE

SY 2018-2019





5,019

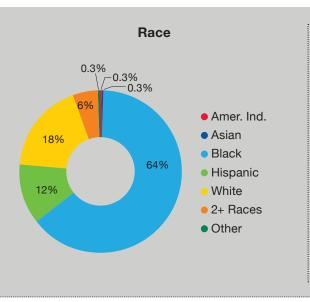
students receiving whole-school supports

382

case-managed students

94%

of case-managed students qualified for free or reduced-price lunch (FRPL)





Our Results:

case-managed student outcomes



86% improved behavior



85% improved academics



83% improved attendance



94% were promoted (K–11)



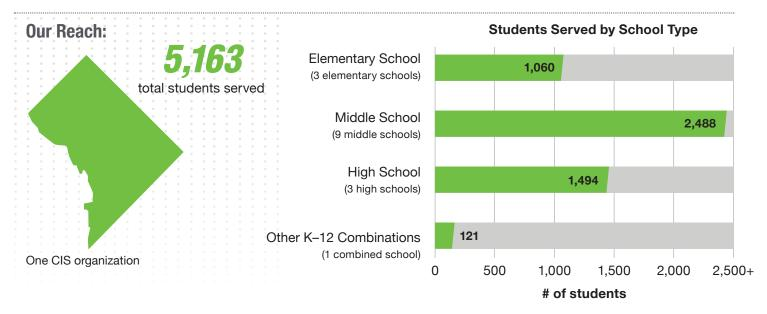
98% graduated or received GED (grade 12)





DISTRICT OF COLUMBIA

SY 2018-2019



Our Students:

4,760

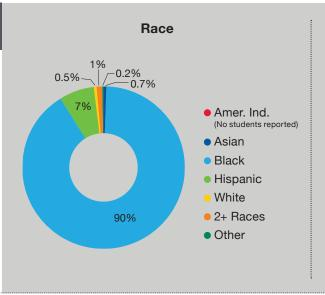
students receiving whole-school supports

403

case-managed students

97%

of case-managed students qualified for free or reduced-price lunch (FRPL)





Our Results:

case-managed student outcomes



90% improved behavior



79% improved academics



65% improved attendance



95% were promoted (K–11)



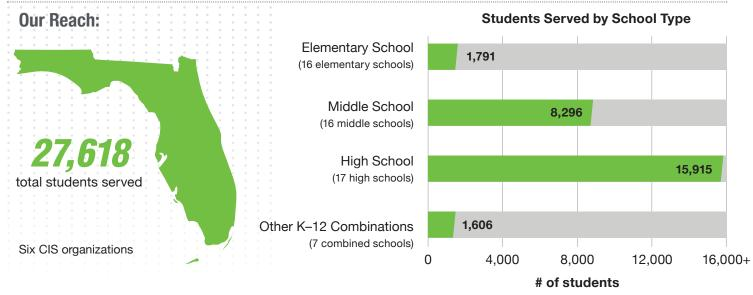
100% graduated or received GED (grade 12)





FLORIDA

SY 2018-2019



An additional 10 students were served at one community-based site.

Our Students:

25,389

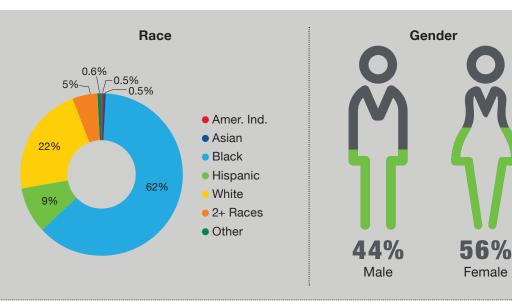
students receiving whole-school supports

2,229

case-managed students

96%

of case-managed students qualified for free or reduced-price lunch (FRPL)



Our Results:

case-managed student outcomes



91% improved behavior



88% improved academics



81% improved attendance



95% were promoted (K–11)



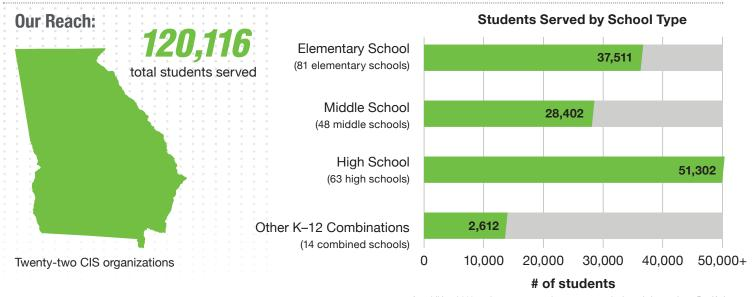
98% graduated or received GED (grade 12)





GEORGIA

SY 2018-2019



An additional 289 students were served at two community-based sites and one Pre-K site.

Our Students:

110,977

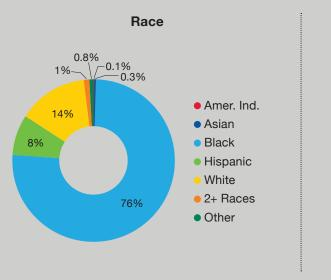
students receiving whole-school supports


9,139

case-managed students

96%

of case-managed students qualified for free or reduced-price lunch (FRPL)





Our Results:

case-managed student outcomes



86% improved behavior



88% improved academics



81% improved attendance



88% were promoted (K–11)



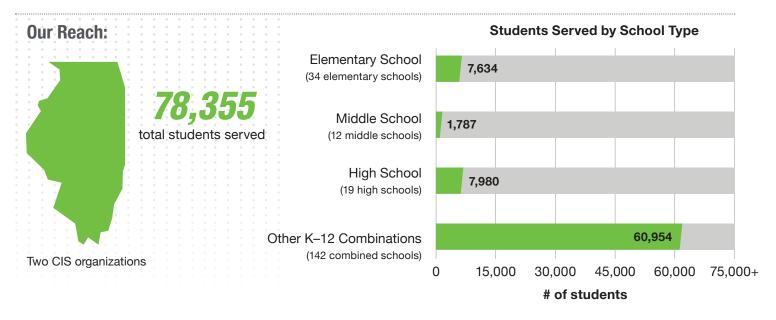
93% graduated or received GED (grade 12)





ILLINOIS

SY 2018-2019

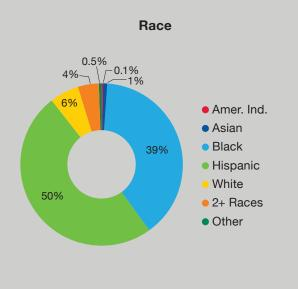




76,997 students receiving whole-school supports

1,358 case-managed students

of case-managed students qualified for free or





Our Results:

case-managed student outcomes

reduced-price lunch (FRPL)



87% improved behavior



83% improved academics



67% improved attendance



99% were promoted (K–11)



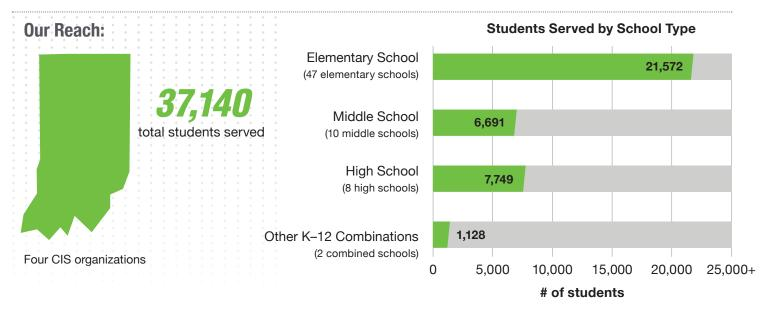
66% graduated or received GED (grade 12)






INDIANA

SY 2018-2019





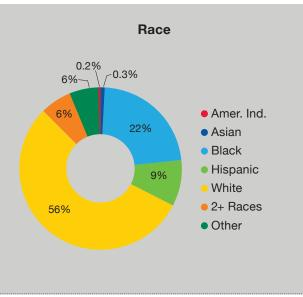
33,854

students receiving whole-school supports

3,286 case-managed students

82%

of case-managed students qualified for free or reduced-price lunch (FRPL)





Our Results:

case-managed student outcomes



89% improved behavior



85% improved academics



78% improved attendance



97% were promoted (K–11)



90% graduated or received GED (grade 12)



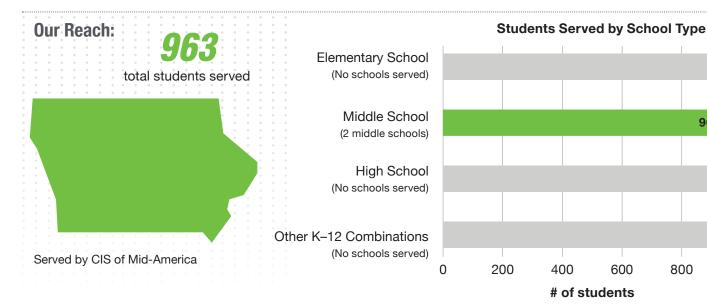


IOWA

SY 2018-2019

963

1,000+





844

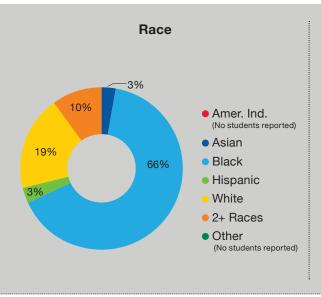
students receiving whole-school supports

119

case-managed students

100%

of case-managed students qualified for free or reduced-price lunch (FRPL)





Our Results:

case-managed student outcomes



91% improved behavior



86% improved academics



48% improved attendance



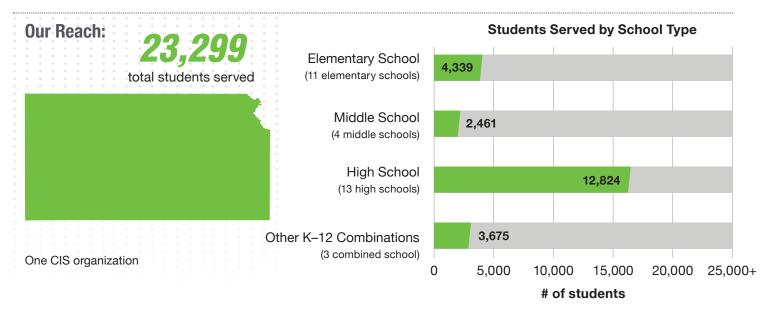
95% were promoted (K–11)





KANSAS

SY 2018-2019





21,226

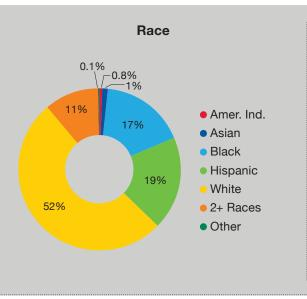
students receiving whole-school supports

2,073

case-managed students

86%

of case-managed students qualified for free or reduced-price lunch (FRPL)





Our Results:

case-managed student outcomes



88% improved behavior



84% improved academics



76% improved attendance



95% were promoted (K–11)



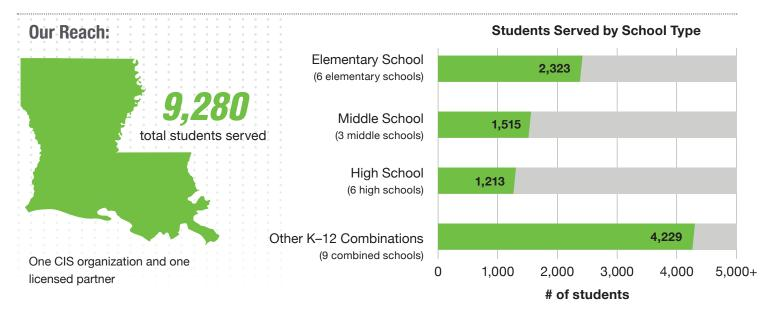
95% graduated or received GED (grade 12)





LOUISIANA

SY 2018-2019



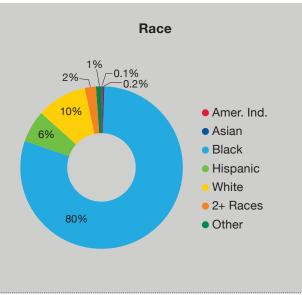
Our Students:

7,455 students receiving whole-school supports

1,825 case-managed students

92%

of case-managed students qualified for free or reduced-price lunch (FRPL)





Our Results:

case-managed student outcomes



91% improved behavior



82% improved academics



70% improved attendance



93% were promoted (K–11)



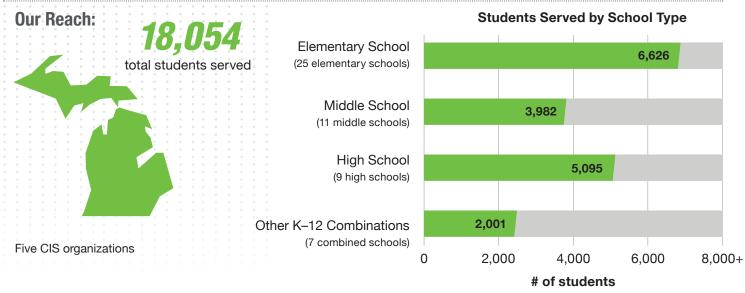
73% graduated or received GED (grade 12)





MICHIGAN

SY 2018-2019



An additional 350 students were served at one community-based site.

Our Students:

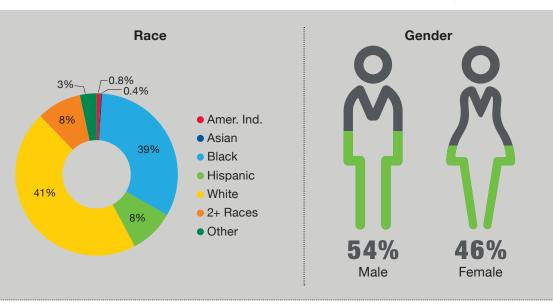
16,574 students receiving whole-school supports

1,480

case-managed students

93%

of case-managed students qualified for free or reduced-price lunch (FRPL)



Our Results:

case-managed student outcomes



87% improved behavior



89% improved academics



72% improved attendance



94% were promoted (K–11)



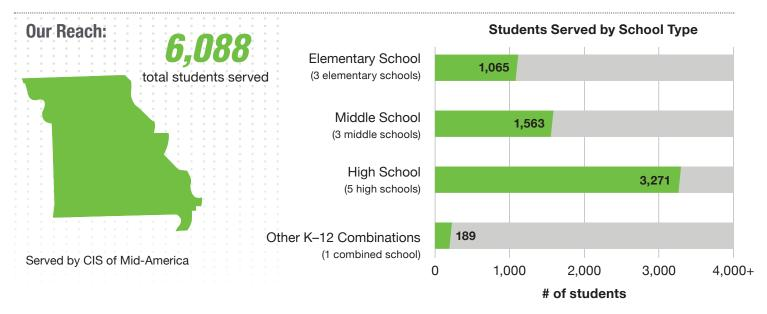
94% graduated or received GED (grade 12)





MISSOURI

SY 2018-2019





5,270

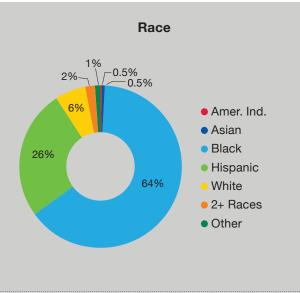
students receiving whole-school supports

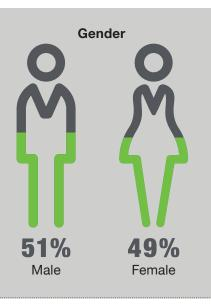
818

case-managed students

98%

of case-managed students qualified for free or reduced-price lunch (FRPL)





Our Results:

case-managed student outcomes



81% improved behavior



73% improved academics



73% improved attendance



88% were promoted (K–11)



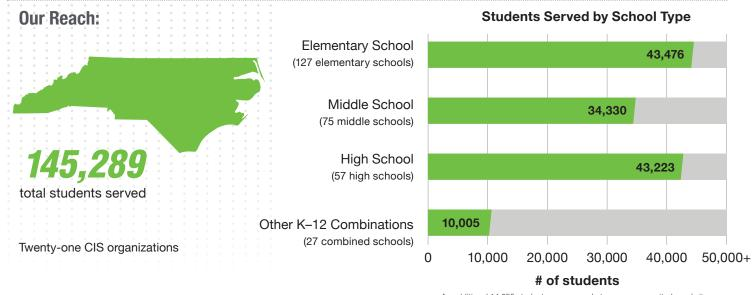
85% graduated or received GED (grade 12)





NORTH CAROLINA

SY 2018-2019



An additional 14,255 students were served at seven community-based sites.

Our Students:

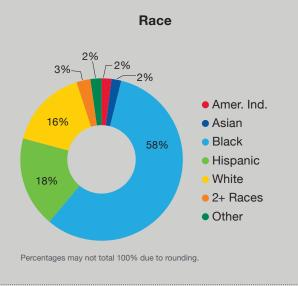
132,739

students receiving whole-school supports

12,550

case-managed students

of case-managed students qualified for free or reduced-price lunch (FRPL)





Our Results:

case-managed student outcomes



88% improved behavior



86% improved academics



80% improved attendance



96% were promoted (K-11)



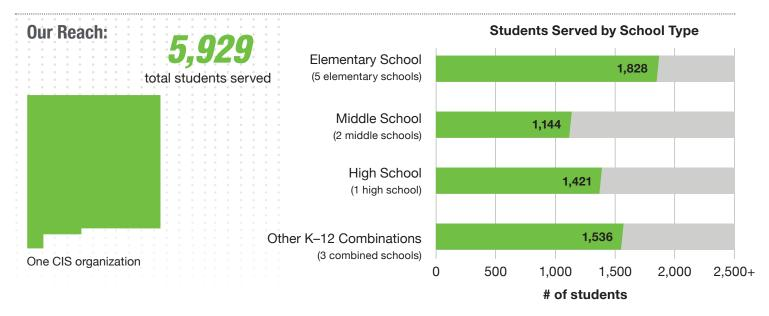
97% graduated or received GED (grade 12)





NEW MEXICO

SY 2018-2019





5,479

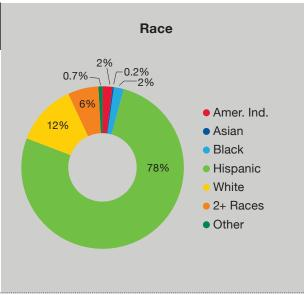
students receiving whole-school supports

450

case-managed students

99%

of case-managed students qualified for free or reduced-price lunch (FRPL)





Our Results:

case-managed student outcomes



94% improved behavior



77% improved academics



75% improved attendance



92% were promoted (K–11)



89% graduated or received GED (grade 12)

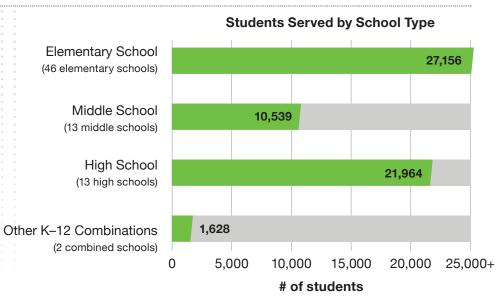




NEVADA

SY 2018-2019





An additional 259 students were served at three community-based sites, one college, and one Pre-K site.

Our Students:

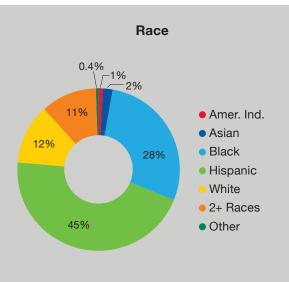
56,278


students receiving whole-school supports

5,268 case-managed students

91%

of case-managed students qualified for free or reduced-price lunch (FRPL)





Our Results:

case-managed student outcomes



86% improved behavior



82% improved academics



76% improved attendance



98% were promoted (K–11)



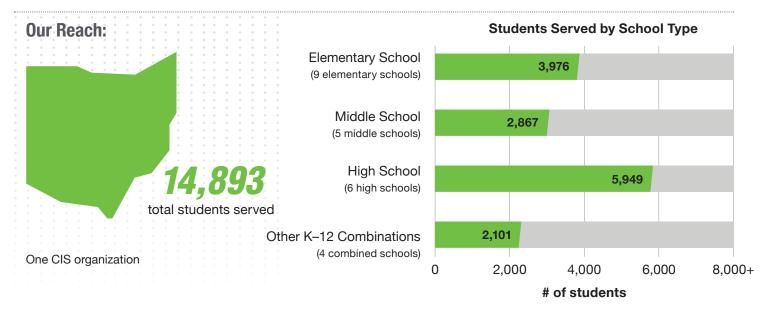
94% graduated or received GED (grade 12)





OHIO

SY 2018-2019





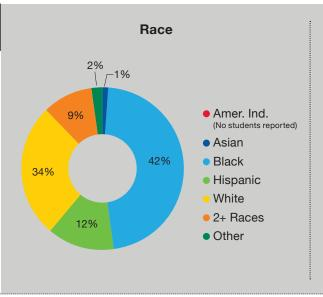
13,556

students receiving whole-school supports

1,337 case-managed students

89%

of case-managed students qualified for free or reduced-price lunch (FRPL)





Our Results:

case-managed student outcomes



83% improved behavior



83% improved academics



71% improved attendance



92% were promoted (K–11)



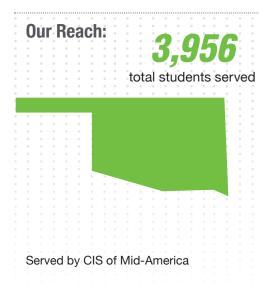
93% graduated or received GED (grade 12)

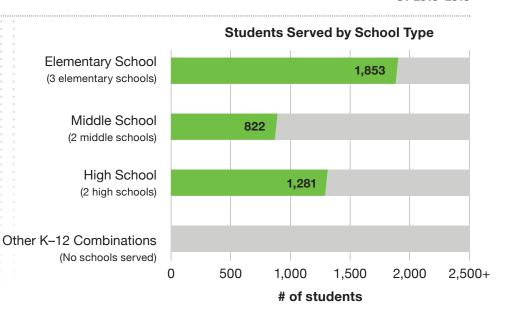




OKLAHOMA

SY 2018-2019





Our Students:

3,432

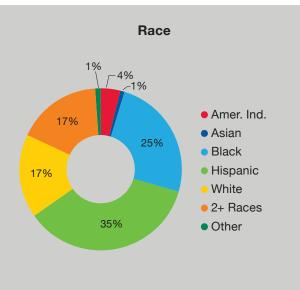
students receiving whole-school supports

524

case-managed students

98%

of case-managed students qualified for free or reduced-price lunch (FRPL)





Our Results:

case-managed student outcomes



91% improved behavior



86% improved academics



74% improved attendance



95% were promoted (K–11)



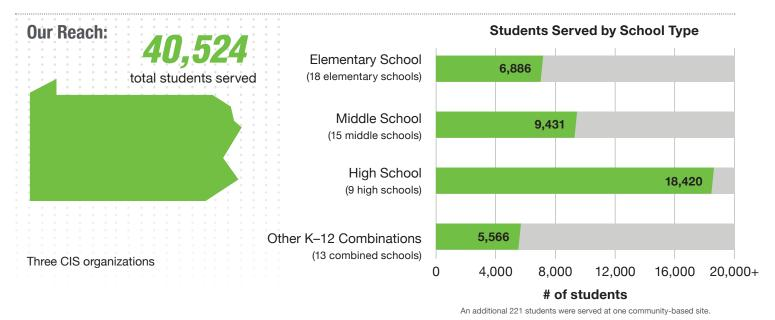
97% graduated or received GED (grade 12)





PENNSYLVANIA

SY 2018-2019



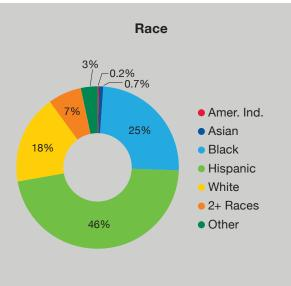


38,456 students receiving whole-school supports

2,068 case-managed students

88%

of case-managed students qualified for free or reduced-price lunch (FRPL)





Our Results:

case-managed student outcomes



80% improved behavior



78% improved academics



66% improved attendance



88% were promoted (K–11)



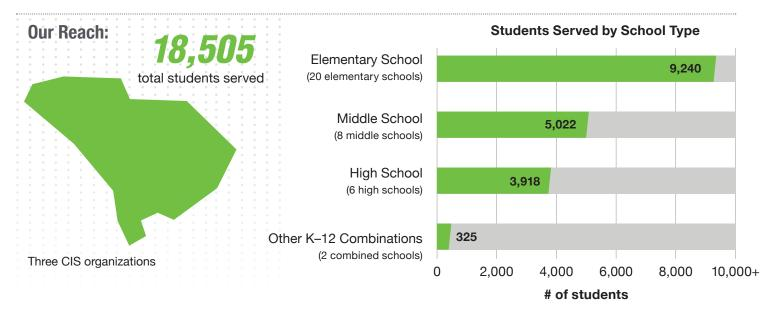
86% graduated or received GED (grade 12)





SOUTH CAROLINA

SY 2018-2019





16,931

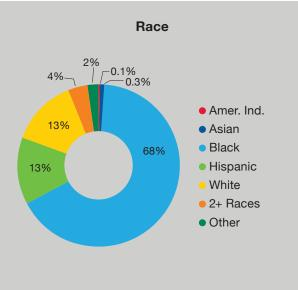
students receiving whole-school supports

1,574

case-managed students

94%

of case-managed students qualified for free or reduced-price lunch (FRPL)





Our Results:

case-managed student outcomes



90% improved behavior



91% improved academics



85% improved attendance



94% were promoted (K–11)



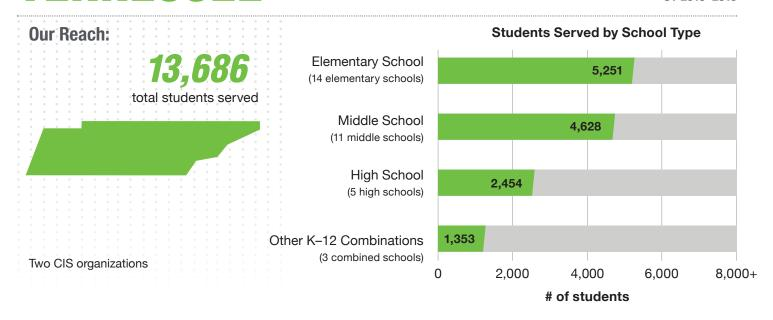
97% graduated or received GED (grade 12)





TENNESSEE

SY 2018-2019





12,052

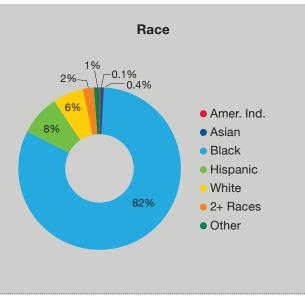
students receiving whole-school supports

1,634

case-managed students

88%

of case-managed students qualified for free or reduced-price lunch (FRPL)





Our Results:

case-managed student outcomes



76% improved behavior



91% improved academics



77% improved attendance



89% were promoted (K–11)



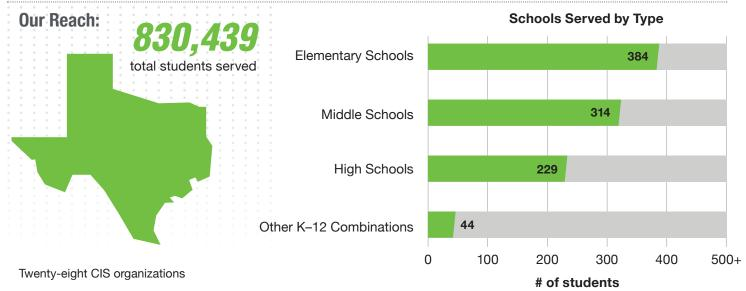
98% graduated or received GED (grade 12)





TEXAS

SY 2018-2019



Additional students were served at four community-based sites and twenty-one "other" sites including seven Pre-K sites, nine colleges, and five other sites.

Our Students:

741,247

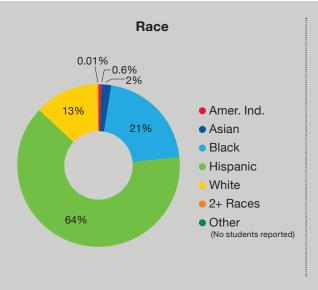
students receiving whole-school supports

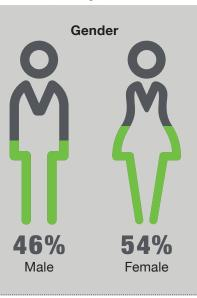
89,192

case-managed students

91%

of case-managed students qualified for free or reduced-price lunch (FRPL)





Our Results:

case-managed student outcomes







87% improved academics



78% improved attendance



97% were promoted (K–11)



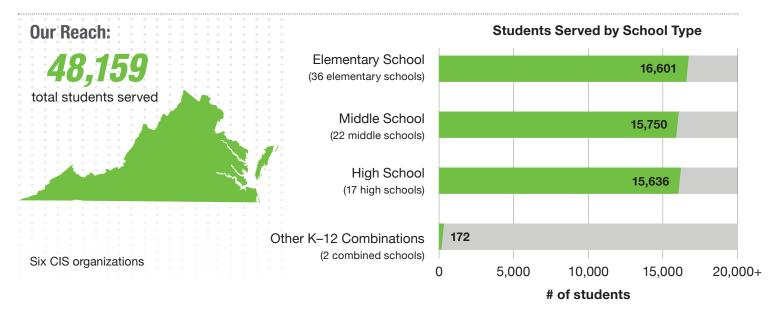
97% graduated or received GED (grade 12)





VIRGINIA

SY 2018-2019





44,051

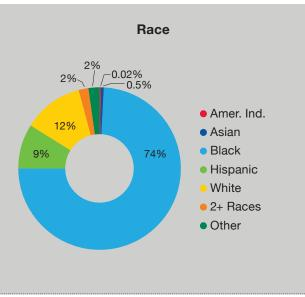
students receiving whole-school supports

4,108

case-managed students

95%

of case-managed students qualified for free or reduced-price lunch (FRPL)





Our Results:

case-managed student outcomes



80% improved behavior



77% improved academics



68% improved attendance



96% were promoted (K–11)



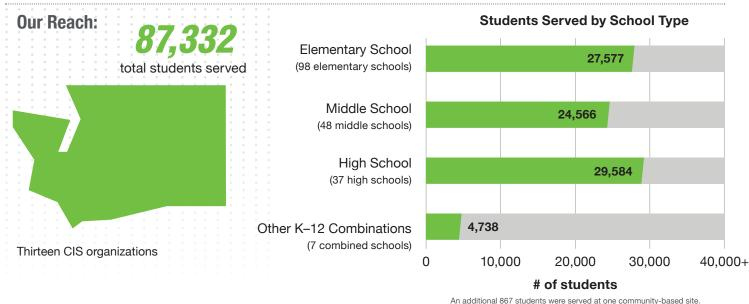
93% graduated or received GED (grade 12)





WASHINGTON

SY 2018-2019



Our Students:

83,061

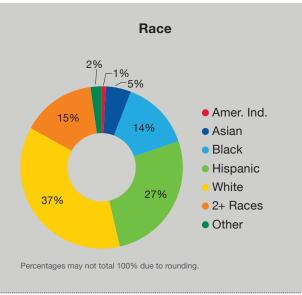
students receiving whole-school supports

4,271

case-managed students

83%

of case-managed students qualified for free or reduced-price lunch (FRPL)





Our Results:

case-managed student outcomes



93% improved behavior



improved academics



improved attendance



98% were promoted (K-11)



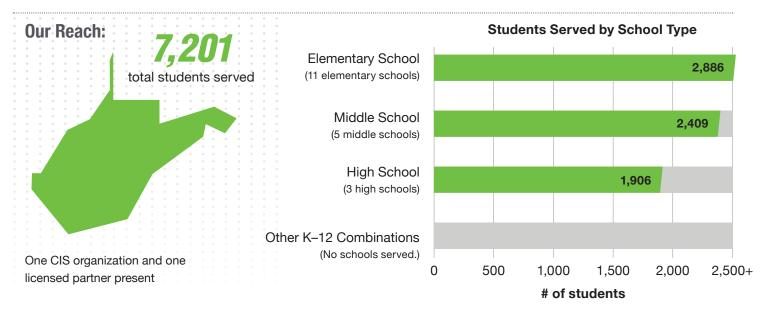
77% graduated or received GED (grade 12)





WEST VIRGINIA

SY 2018-2019





6,721

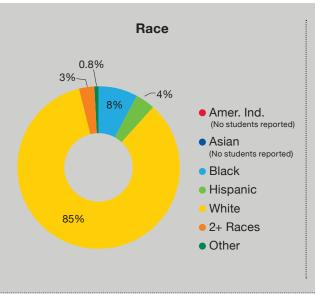
students receiving whole-school supports

480

case-managed students

99%

of case-managed students qualified for free or reduced-price lunch (FRPL)





Our Results:

case-managed student outcomes



76% improved behavior



79% improved academics



55% improved attendance



93% were promoted (K–11)



100% graduated or received GED (grade 12)



